OPS-3636-RS RRF - Base Model Shower

Model number:

141407

Dimensions: 39" x 39" x 79" **Installation:** Alcove **Material:** AcrylX™



Standard Features:

- One-piece transfer shower reinforced according to FHA accessibility requirements
- Configurable to be compliant with major accessibility codes when properly installed
- Outward facing return flanges
- Center drain
- Textured bottom
- 3/4 inch reduced skirt and 1/2 inch high threshold

Product characteristics:

- One-Piece Unit
- ADA-ANSI
- Grab Bars & Seats Available

Warranty:

Lifetime limited

Standard colors:

				*				
3	White (002)	s: 5	Bone (004)		Biscuit (007)			

Certifications

ABG products adhere to one or more of the following certifications:



Options (Visit our website for a complete list of our options)

No	Description
OPT 10225	36" Chrome curtain rod
OPT 20059-084	Recessed soap dish (Drilled, not installed) in chrome

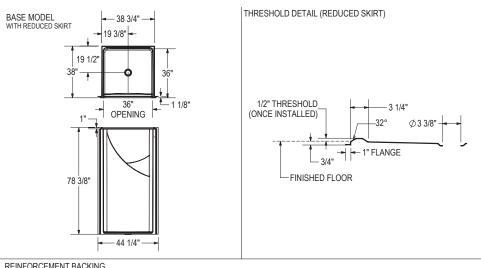


OPS-3636-RS RRF - Base Model Shower

Model number:

141407

Dimensions: 39" x 39" x 79" **Installation:** Alcove Material: AcrylX™



Dimensions:

38 3/4 x 39 x 78 3/4 in.

Weight:

162 lbs -

Shape:

Square

Pieces:

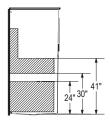
Drain location:

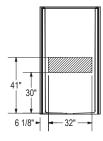
No seat, center drain

REINFORCEMENT BACKING

RIGHT WALL SHOWN LEFT WALL SYMMETRICAL

BACK WALL





All dimensions are approximate. Structure measurements must be verified against the unit to ensure proper fit.

Project:
Contractor:
Representative:
Date:
Tel:
Notes:

