# **OPS-6030-RS - ANSI Grab Bar and seat shower**

Model number: 141460

Dimensions: 63" x 33" x 79" Installation: Alcove Material: AcrylX™



## **Standard Features:**

- 1-piece roll-in shower reinforced according to FHA accessibility requirements
- One horizontal L-shaped grab bar (27" x 37"), one 18" vertical grab bar and one L-shaped fold up phenolic white seat
- Center drain, textured bottom
- 3/4" reduced skirt and 1/2" high threshold
- Base model with ANSI grab bars and seat

### **Product characteristics:**

- One-Piece Unit
- ADA-ANSI
- Grab Bars & Seats Available

### **Warranty:**

Lifetime limited

## **Code Compliant:**

**ANSI** 

Sta	nd	arc	NIO	re

4 (1		4			
8 8	White (002)	9	Bone (004)	Biscuit (	(007)

### Certifications

ABG products adhere to one or more of the following certifications:



## **Options** (Visit our website for a complete list of our options)

No	Description		
OPT 20259	60" Curtain rod		
OPT 20059-084	Recessed soap dish (Drilled, not installed) in chrome		



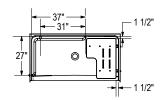
# **OPS-6030-RS - ANSI Grab Bar and seat shower**

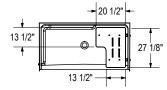
**Model number:** 

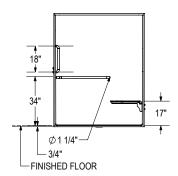
141460

**Dimensions:** 63" x 33" x 79" **Installation:** Alcove **Material:** AcrylX™

BASE MODEL WITH ANSI L-SHAPED GRAB BAR & SEAT PACKAGE LEFT SIDE SHOWN RIGHT SIDE SYMMETRICAL







# Dimensions: 62 7/8 x 33 1/4 x 78 3/4 in. Weight: 195 lbs Shape: Rectangular Pieces: 1 Drain location: Left-hand grab bar, center Right-hand grab bar, center

All dimensions are approximate. Structure measurements must be verified against the unit to ensure proper fit.

Pro	ct:
Cor	ractor:
Rep	esentative:
Dat	
Tel:	
Not	S:

