

PRODUCT SPECIFICATIONS

Elkay Foodservice 3-8" Adjustable Centers Wall Mount Faucet w/10" Arc Tube Spout 6" Wristblade Handles 2in Inlet. Faucet has a flow rate of 1.5 GPM, and is made of Chrome Plated Brass material, with a Quarter Turn Ceramic Disc valve. Faucet requires 2 faucet holes.

Mounting Type:	Wall Mount	
Special Features:	Low Flow	
	Solid Brass Construction	
	Spout swing restriction pin	
Finish:	Chrome (CR)	
Handle Type:	6" Wristblade Handle	
Deck Clearance:	3-13/16"	
Spout Reach:	10"	
Spout Height:	6-3/8"	
Hole Drillings:	2	
Material:	Chrome Plated Brass	
Valve Type:	Quarter Turn Ceramic Disc	
Valve Connection:	Offset Adj 1/2" NPT Female Inl	
Flow Rate:	1.5 GPM	
Faucet Hole Spread:	3-3/8" to 8-1/2" Adjustable Spread	
Spout Type:	Arc Tube	

Special Note: 1.5 GPM VR aerator installed with 2.2 and .5 GPM inserts included





AMERICAN PRIDE. A LIFETIME TRADITION. Like your family, the Elkay family has values and traditions that endure. For almost a century, Elkay has been a family-owned and operated company, providing thousands of jobs that support our families and communities.

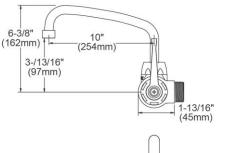
Product Compliance:

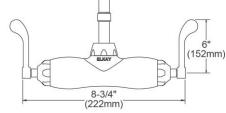
ADA & ICC A117.1 ASME A112.18.1/CSA B125.1 NSF 61 NSF 372 (lead free)



Complies with ADA & ICC A117.1 accessibility requirements when installed according to the requirements outlined in these standards.

<u>Clean and Care Manual (PDF)</u> <u>Installation Instructions (PDF)</u> <u>Limited Warranty (PDF)</u>





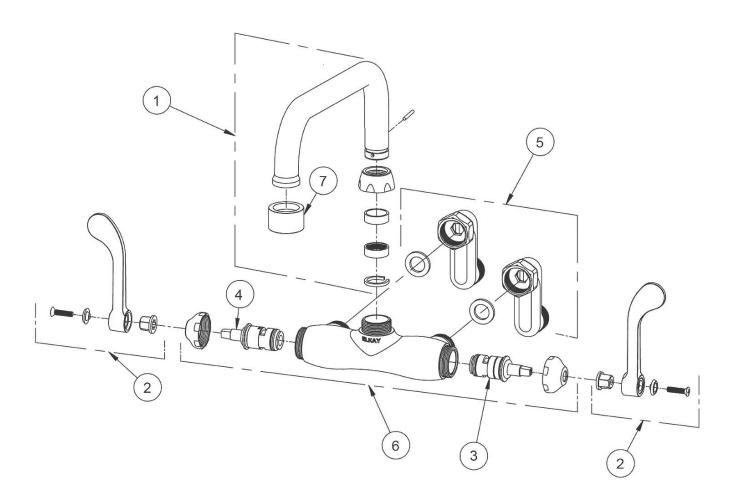
PART:	QTY:
PROJECT:	
CONTACT:	
DATE:	
NOTES:	
APPROVAL:	

In keeping with our policy of continuing product improvement, Elkay reserves the right to change product specifications without notice. Please visit elkay.com for the most current version of Elkay product specification sheets. This specification describes an Elkay product with design, quality, and functional benefits to the user. When making a comparison of other producers' offerings, be certain these features are not overlooked.



Elkay Foodservice 3-8" Adjustable Centers Wall Mount Faucet w/10" Arc Tube Spout 6" Wristblade Handles 2in Inlet **Model(s) LK945AT10T6T**

DESCRIPTION	IND. PART	ITEM
Spout	A55395	1
Handle, 6"	45920C	2
Right Cold Cartridge	45923C	3
Left Hot Cartridge	45924C	4
2" Adjustable Inlet	A55413	5
Body	45913C	6
2.2 GPM VR Aerator	LK734	7
Handle, 6" Right Cold Cartridge Left Hot Cartridge 2" Adjustable Inlet Body	45923C 45924C A55413 45913C	4



In keeping with our policy of continuing product improvement, Elkay reserves the right to change product specifications without notice. Please visit elkay.com for the most current version of Elkay product specification sheets. This specification describes an Elkay product with design, quality, and functional benefits to the user. When making a comparison of other producers' offerings, be certain these features are not overlooked.