

VITREOUS CHINA TOILET 21-917



MAXWELL® 1.28 ErgoHeight™ 17" High Elongated Toilet

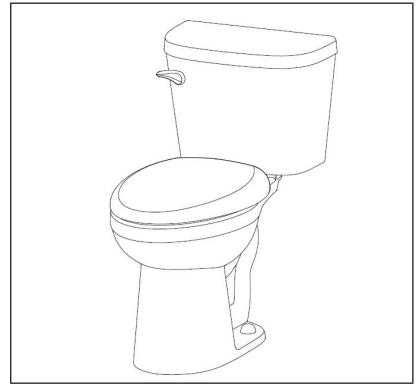
10" Rough-in

Features:

- 1.28 gpf/4.8 Lpf high efficiency two-piece toilet
- Elongated ErgoHeight[™] bowl
- Dual-fed siphon jet
- Pilot fill valve
- 3" flush valve
- 2" glazed trapway
- Color matched front tank lever (white only)
- Available in White and Biscuit
- 2 Bolt Caps
- ADA Compliant
- Seat not included

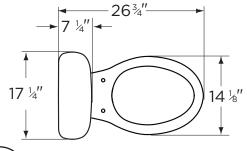
Dimensions:

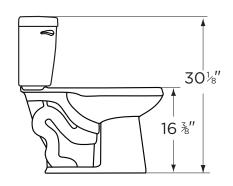
Height
Depth26 3/4"
Rough-in10"
Water Surface from Rim6 1/2"
Trapway2"
Water Surface 8 $\frac{7}{8}$ " x 7 $\frac{3}{8}$ "
Water Seal2 1/4"
Shipping Weight79 lbs



Specifications: Bowl—#MX-21-928 Elongated Bowl

Tank-#28-995





THIS FIXTURE QUALIFIES
ACCORDING TO ASME TEST
PROCEDURES AS A HIGHEFFICIENCY WATER CLOSET
WITH AN AVERAGE CONSUMPTION
OF 1.28 gpf (4.8 Lpf) OR LESS.

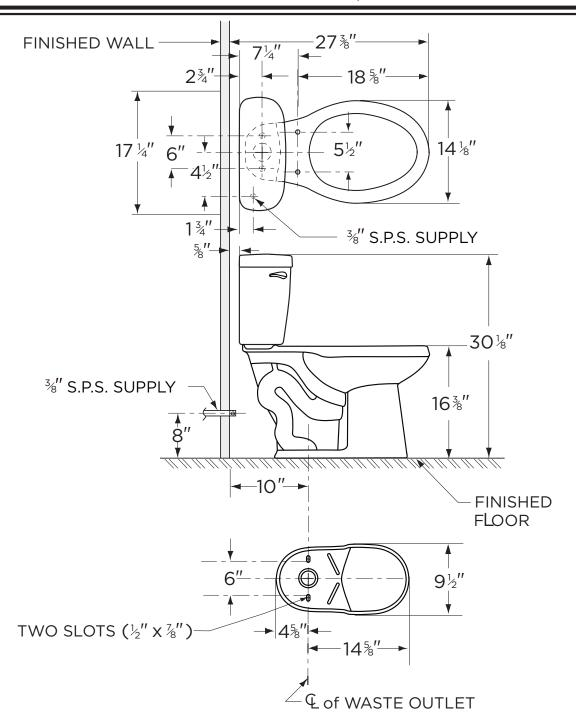


Job Name	
Date	
Model Specified	
Quantity	
Customer	
Contractor	
Architect/engineer	



1.28 gpf (4.8 Lpf) MAXWELL® 1.28 TOILET WS-20-917

17" High Elongated, 10" Rough-in (Bowl MX-21-928 with Tank 28-995)



NOTES:

All dimensions are in inches.

Illustrations may not be drawn to scale.

IMPORTANT:

Dimensions of fixtures are nominal and may vary within the range of tolerances established by ASME Standard A 112.19.2.

THIS FIXTURE QUALIFIES ACCORDING TO ASME TEST PROCEDURES AS A HIGH-EFFICIENCY WATER CLOSET WITH AN AVERAGE CONSUMPTION OF 1.28 gpf (4.8 Lpf) OR LESS.

VITREOUS CHINA TOILET