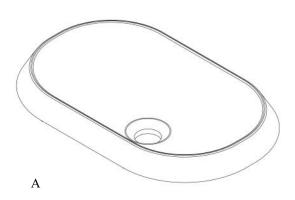
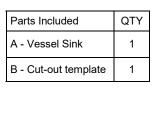


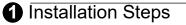
Calma Rossini Vessel Sink Installation Guide Code: B9841 17.75" x 12.63"

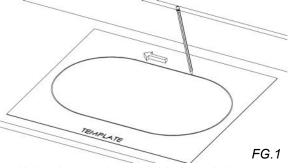




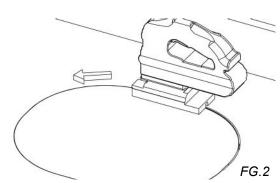


Not Drawn to Scale



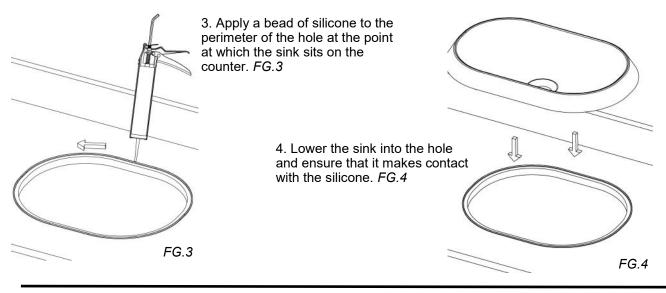


1. Using the template provided, mark the shape to be cut out on the counter. FG.1



В

2. Cut out the counter -The cutting tools required will depend on the surface to be cut. FG.2



877-757-8930

www.icobath.com

Specifications & Drawings



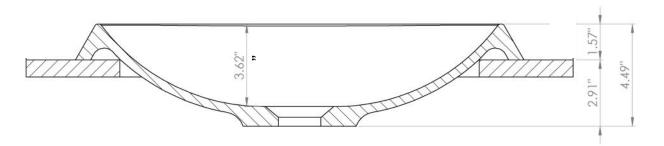
Model #	Description	Finish	Weight (lb)	Height from Countertop	WxD (mm)	WxD (Inches)
B9841	Rossini Oval Vessel Sink	Gloss White	12	1 5/8"	500 x 320	19.75" x 12.63"

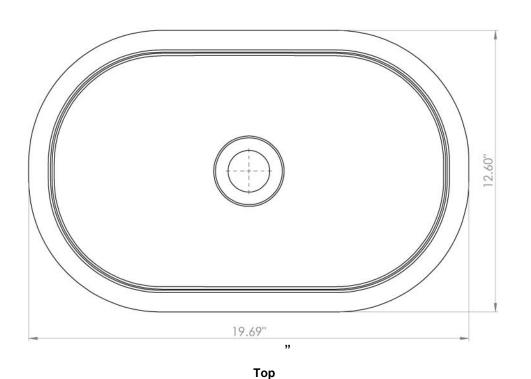
Warranty: 5 Years

Care & Maintenance: Simple inexpensive household ingredients such as vim cleaner, vinegar, or water with lemon can be used to clean your cast marble basin. Surfaces may be cleaned with standard nonabrasive cleaning agents.

Material specifications: A natural composite of cast marble containing 70% natural aggregate dolomite rock, polyester resins and gel coat.

Overflow: Not Included





Checkpoint 1:

When positioning the sink in the counter, ensure there is room for the faucet and escutcheon between the sink & the face of the backsplash.

Checkpoint 2:

If you need to cleanup silicone from the edge of the sink, do not use acetone, paint thinner or similar products. Putting blue tape on the counter & around the sink whilst embedding the sink whilst the silicone helps to keep silicone off the sink.



877-757-8930

All Dimensions are in Inches