

Features

- Oval-shaped basin creates a graceful and spacious bathing experience.
- Molded lumbar support and armrests offer extra comfort while bathing.
- Integral flange helps prevent water from seeping behind wall and simplifies alcove installation.
- Left-hand drain.

Material

Acrylic

Installation

Three-wall alcove.

Additional Hydrotherapy Options

- Soaking Bath 1142-L
- Whirlpool 1139-L
- Whirlpool + heater 1139-LH

Recommended Products/Accessories

K-1284 Removable Apron

K-1491 Bath/Whirlpool Pillow

K-11677 Bath Drain

K-24916 Wireless Music Kit

K-1601 Bath/Whirlpool Footstop

K-7259 Clearflo Bath Drain

K-702200-G54 Frameless Sliding Bath Door

K-702200-G73 Frameless Sliding Bath Door

K-702200-L Frameless Sliding Bath Door

K-702205-L Frameless Sliding Bath Door



Codes/Standards

CSA B45.5/IAPMO Z124

KOHLER® Plastic Baths and Receptors Lifetime Limited Warranty

See website for detailed warranty information.

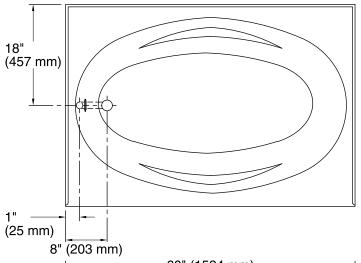
Available Colors/Finishes

Color tiles intended for reference only.

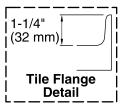
Color	Code	Description
	0	White
	96	Biscuit
	47	Almond

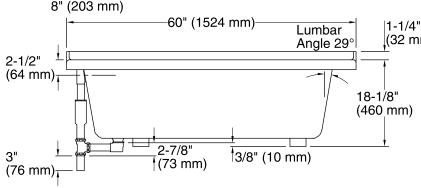


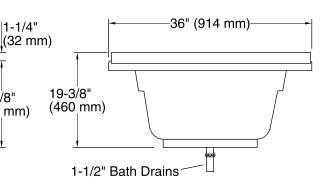




No change in measurements if connected with drain illustrated. (K-11677)







Technical Information

All product dimensions are nominal.

Installation: Three-wall alcove

Drain location: Left

46" x 15" (1168 mm x 381 mm) Basin area, bottom: 55" x 25" (1397 mm x 635 mm) Basin area, top:

Weight: 43 lbs (19.5 kg)

Minimum floor load: 80 lbs/ft² (390.6 kg/m²)

Water depth: 14" (356 mm) Water capacity: 57 gal (215.8 L)

Drop-in, 58-1/2" x 34-1/2" (1486 mm x Cutout:

876 mm)

Minimum flat for door: 2-3/4" (69 mm)

Notes

Measure your actual product for rough-in details. Install this product according to the installation instructions.

The hot water supply should be 70% of the capacity of the bath or greater. Installations will vary.

