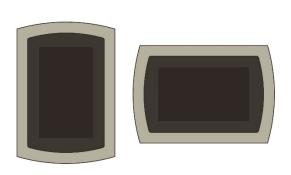


STC-xx and STCU-xx Signatouch Series Control





SPECIFICATIONS – Signature Control

Construction	Black Acrylic or 6061 Aluminum
Display	5" Capacitive Touch screen
Display Full Color	r16.7N
Display resolution	n480 x 80
Interface	Single Touch

Signatouch Series operational features:

- Digital Shower
 - Operates flow, temperature, and output
- Steam Shower
 - Operates time, temperature, and auto powerflush
- · Light Sound and rainhead
 - Control linked Bluetooth device
 - Control moodlight, shower light, and chromatherapy.

Signatouch Series features:

- Can be mounted vertically or horizontally
- 2 user settings
- Day clock
- 16 finishes

Installation Notes:

The control should be installed 60" inches from the floor of the shower, inside the shower only, and away from the steam head.

Product Specification:

The user interface control shall be 5.6" x 3.5" x 0.65" in dimension. The Control shall be made from black acrylic(-BK,-WHT) or billet aluminum (Other Finishes) and includes the ability to operate and control: Smart Steam, Fast Start, Auto PowerFlush, Light and Sound System. By using a 100% networked digital technology.

Finish Chart:

If selecting "WHT" or "BK" finish replace -xx with code in part number STC-xx. All other finishes replace the -xx in part number STCU-xx.

PC = Polished Chrome SC = Satin Chrome

PB = Polished Brass SB = Satin Brass AB = Antique Brass

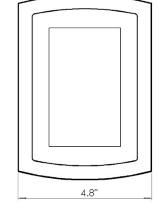
COP = Polished Copper ACOP = Antique Copper MB = Matte Black PN = Polished Nickel SN = Satin Nickel BN = Black Nickel AN = Antique Nickel

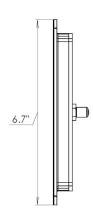
PG = Polished Gold ORB = Oil Rubbed Bronze

WHT = White BK = Black

Shipping Information:

Weight..........1.25 lbs. Length......9.5 in. Width......6.5 in. Height.....2.5 in. 1.25"





For any further assistance please contact ThermaSol at 800.776.0711 or sales@thermasol.com

Visit www.thermasol.com for a complete product definition





SHIPPING WEIGHT

Weight | 10.65 lbs.

Length | 12 in.

Width | 16 in.

Height | 3.5 in.

DIGITAL SHOWER VALVE

TDS-3000

With a minimalist look desired by top architects, ThermaSol's Digital Shower eliminates the need for exposed valves and trims. The integrated system reduces installation costs and allows the budget to be invested into building a state-of-the-art shower environment.

FEATURES


- Industry leading ceramic disc Flühs valves ensures reliability and safety
- Operates two industrial grade stepper motors with 400 positions that take away the noise factor found with solenoid valve systems and provides precise temperature control
- May be installed up to 30 ft. away from shower
- Three output valve Example: Rainhead, Hand Shower and Standard Showerhead
- · Battery backup included
- Output 9.25 GPM at 45 PSI
- IAPMO Approved

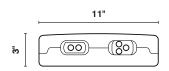
SPECIFICATIONS

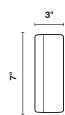
Two Inputs | 1/2" FNPT

Three Outputs | 1/2" FNPT

Power Supply | Input 110VAC .5 AMP Output 15VDC, 3 AMPS Required







INSTALLATION NOTES

- Refer to ThermaSol installation Instructions Doc No. 81216 for complete instructions.
- Digital Shower Valve must be accessible do not seal into walls.



PN: 92038



SLSRXX-XX Serenity Light and Sound Rain System







SPECIFICATIONS - Light and Sound Rain System

SQUARE ROUND

Lighting

- 18 special high intensity LED Lights (R,G,B)
- Full color spectrum- All on = white light
- · Color Changing "Mood Lighting"
- Preset Chroma Therapy Chakras
- Custom user programmable "any color"
- Voice Response Feedback

Audio

- · Multi-Channel Hi-Power Mosfet Amplifier
- Built-in Subwoofer
- · High-frequency Tweeters
- Voice Response Feedback
- · Bluetooth module
- RCA audio input

Installation Notes:

Overall size is 10.0° SQ or Dia (if round) X 7.5° Tall X 5.5° Wide, and requires approx. 7.00° X 5.75° cutout in the shower ceiling. The unit is self-contained as one piece and extends into the ceiling space 7.0° plus plumbing connection clearance. Use a $3/8^\circ$ compression fitting and a flexible potable waterline to connect to the Rainhead. Use only potable water and approved plumbing fittings for any shower connection. Refer to ThermaSol Installation Instructions for a full-sized template and detailed installation and operation instructions.

Finish Chart:

Select desired finish and replace XX with code.

PC = Polished Chrome

SC = Satin Chrome

PB = Polished Brass

SB = Satin Brass

AB = Antique Brass

COP = Polished Copper

ACOP = Antique Copper

PN = Polished Nickel

SN = Satin Nickel

BN = Black Nickel

MB = Matte Black

AN = Antique Nickel

PG = Polished Gold
ORB = Oil Rubbed Bronze

JKB = Oli Kubbeu Broli

WHT = White

Product Specification:

A self-contained, Light and Sound Rainhead module that creates high-intensity chromatherapy lights and sounds. Rainhead is rated at 1.8 GPM Max. at 80 PSI and requires a separate diverter port with shut off valve. Powered by: provided 24V DC, 30 Watts power supply.

Shipping Information:

Weight...........13 lbs. Length...........15 in. Width...........15 in. Height..........14 in. For any further assistance please contact ThermaSol at 800.776.0711 or sales@thermasol.com

Visit <u>www.thermasol.com</u> for a complete product definition

